# Sample Coolers

# **Sample Coolers**

# Sample Coolers

#### **SC30**

The SC30 is a portable sample cooler designed to allow samples to be taken quickly and safely at any accessible location within in a clean steam, or high purity steam or WFI distribution system. Cooling water connections are 3/4" Tri-Clamp® compatible which enable the unit to be connected easily to a local water supply. The SC30 is suitable for autoclaving.

#### **SC50**

Designed for use in environments where the cooling water supply may lead to fouling of the coil, the SC50 can be disassembled for cleaning. The orientation of the sample connections also makes the SC50 suitable for continuous inline cooling applications such as conductivity monitoring in high purity water systems.

#### **SC60**

The SC60 is intended for permanent mounting. Utilizing the same basic coil design as the SC30 and SC50 units, the SC60 is ideal for obtaining samples at both the point of generation (clean steam generator, WFI still), or at any permanent sampling point throughout the distribution system. The SC60 can be sterilized in-place, thus ensuring continuity of samples regardless of testing frequency. **NEW!** Optional Inconel® Alloy 600 sample tubing.



- One continuous piece of tubing from sample inlet to outlet less potential for tube corrosion cracking and contamination.
- 316/316L Stainless Steel construction
- High efficiency
- Free draining designs
- Fully sterilizable/autoclavable

## SAMPLE COOLER ACCESSORIES

(See the Sample Cooler Accessories Data Sheet)

Steriflow offers a complete range of accessory products for use with all sample cooler models:

- SV, steam rated, precision control sample valve
- PTFE-lined Tri-clamp hoses
- Isolation valves
- Hose kits
- Adapter kits











Steriflow's range of sample coolers allow clean steam and high purity water samples to be taken quickly and easily while maintaining a sterile testing environment. The SC50 and SC60 units are designed to be mounted at the sampling point, while the SC30 is a free-standing portable unit. All models can be operated with chilled water as the cooling medium.

Where the quality of the cooling water may cause fouling of the coil, the SC50 can be easily disassembled for cleaning. A wide range of ancillary products are available for use with all models of sample cooler.

#### **D**OCUMENTATION

The following documentation is shipped with each order:

- Steriflow Unicert
  - Traceable Material Heat Number for body and ferrels
  - Certificate of Compliance to FDA and USP Class VI
  - Certificate of Surface Finish
- Final Test Reports and Certificate of Origin available upon request at time of order

#### **S**TANDARDS

- Where applicable, all sample cooler models comply with ASME BPE criteria
- All sample cooler models are CE compliant under the SEP category of the PED directive

#### CLEANING & PACKAGING

 All sample coolers are cleaned after manufacture, capped, sealed in a polythene bag and individually boxed

#### Typical Applications

- Continuous or select point steam sampling
- Point-of-use cooling
- In-line conductivity monitoring of clean condensate
- Cooling of pump seal water

# SAMPLE COOLER OPERATION

clean steam, WFI inlet cooling water outlet

cool clean condensate or WFI

#### **O**PERATION

The cooling medium passes through the center shell of the coil. A hand regulating valve (SV) is used to throttle the sample medium flow through the tubing coil. Cooling water is passed through the shell of the unit in an opposing direction to the sample medium in order to ensure optimum efficiency. The heat energy of the sample medium is absorbed by the flowing cooling water, resulting in a drop in the sample temperature.

Where steam is the sample medium, the cooling water will first absorb the steam's latent heat content, condensing it back to water. Further heat transfer as the condensate passes through the coil will reduce its sensible heat/temperature prior to discharge.

#### CAPACITY

- Pure/Clean Steam: All models will condense approximately 22 lbs/hr (10 kg/h) of steam from 43.5 psig (3 barg) to 86°F (30°C) condensate with 0.1 l/s of cooling water. The cooling water outlet temperature will increase from 68°F to 113°F (20°C to 45°C) during operation at these conditions.
- WFI: All models will cool approximately 66 lbs [30 kg/hr (30L/hr)] of WFI from 185°F(85°C) to 86°F (30°C) using 0.2 L/s of cooling water at 68°F (20°C).

#### **SPECIFICATIONS**

#### **SC30 Sample Portable Cooler**

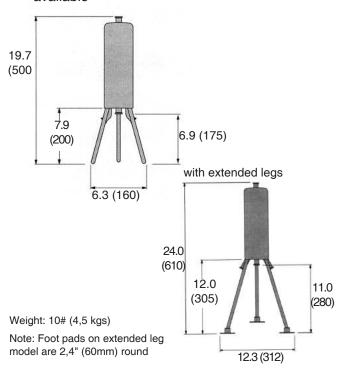
The SC30 Sample Cooler is designed to facilitate sampling of clean steam and Water For Injection (WFI), while maintaining product sterility during testing. Constructed in 316L stainless steel, the SC30 is intended for portable operation at any access point in those systems.

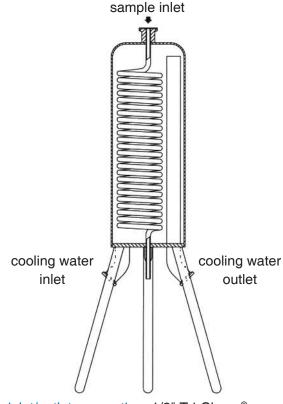
Sampling is achieved by regulating a flow of clean steam or WFI through the central coil controlled using the SV hand valve. A cooling medium, typically city main water, passes through the shell of the unit absorbing heat from the test sample, condensing or cooling the sample prior to discharge from the coil.

All surfaces wetted by the sample medium have a maximum surface finish of SF5, 20 Ra  $\mu$ in (0.5  $\mu$ in Ra) electropolish.

#### Features offered by the SC30 include:

- 316L stainless steel construction suitable for clean steam and WFI systems
- Self-draining design eliminates possibility of sample retention
- Fully sterilisable/autoclavable satisfies validation criteria
- Availability of hygienic sample valve allows fine control of sample flow during testing
- Portable design single unit can be used to take samples throughout a system, carrying case available





Sample inlet/outlet connection: 1/2" Tri-Clamp®

Cooling water connections: 3/4" Tri-Clamp<sup>®</sup> Shell, coil and fittings: 316L Stainless Steel Coil surface area: 0.97 ft² (0.09m²)

Coil design pressure: 145 psig @ 365°F (10 barg @

185°C)

Shell design pressure: 145 psig @ 212°F (10 barg @ 100°C)

#### Surface finish

- Wetted surfaces: SF5, 20 Ra μin (0.5 μm Ra electropolish for wetted surfaces)
- External body and fittings: satin polish

Available accessories (See the Sample Cooler Accessories Data Sheet)

- Sample valve
- Cooling water hose adaptor kit
- Sample hose
- Carrying case
- Extended Legs

#### Capacities (approximate)

- Steam 10 l/h of condensate at 86°F (30°C) from steam at 43.5 psig (3 barg)
- Water 30 l/h of water from 185°F to 86°F (85°C to 30°C)

#### **SPECIFICATIONS**

#### **SC50 Sample Cooler**

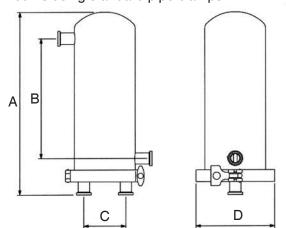
The SC50 Sample Cooler is designed to allow clean steam and Water For Injection (WFI) samples to be taken quickly, easily and safely while maintaining product sterility during testing. Intended for use in systems where fouling of the coil through scale build-up is anticipated, the SC50 can be easily disassembled for cleaning.

Sampling is achieved by regulating a flow of clean steam or WFI through the central coil by using a precision, hand control sampling valve (SV). Cooling medium: typically city main water, passing through the shell of the unit absorbs heat from the test sample, condensing or cooling the sample prior to discharge from the coil.

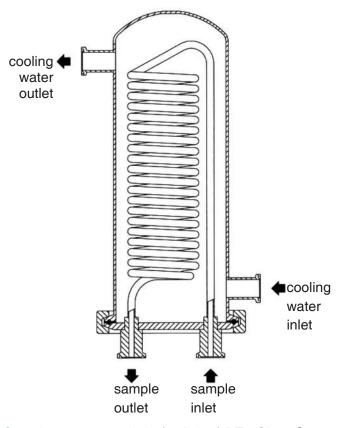
All surfaces wetted by the sample medium have a maximum surface finish of SF5 20 Ra  $\mu$ in (0.5  $\mu$ m Ra), electroplish. Full material certification is supplied for wetted parts.

#### Features offered by the SC50 include:

- 316L stainless steel construction suitable for clean steam and WFI systems
- Unit designed to be disassembled easy to clean
- Fully sterilizable/autoclavable satisfies validations criteria
- Availability of hygienic sample valve allows fine control of sample flow during testing
- Simple to install use of Tri-Clamp® compatible fittings ensures that the SC50 is simple to install
- Mounts using standard pipe clamps



Dimensions, inches (mm)				Weight	
Α	В	С	D	Lbs, Kgs	
12.0	7.9	2.8	5.5	7.1	
(305)	(200)	(70)	(140)	(3,2)	



Sample connection: (inlet/outlet) 1/2" Tri-Clamp® compatible

Cooling water connections: 3/4" Tri-Clamp® compatible Shell, coil and fittings: 316L Stainless Steel

Coil surface area: 0.97 ft<sup>2</sup> (0.09m<sup>2</sup>)

Coil design pressure: 145 psig @ 365°F (10 barg @ 185°C)

Shell design pressure: 145 psig @ 212°F (10 barg @ 100°C)

#### Surface finish

- Wetted surfaces: SF5, 20 Ra μin (0.5 μm Ra electropolish for wetted surfaces)
- External body and fittings: satin polish

Mounting: The SC50 is designed to be mounted in a vertical orientation using a standard 4" pipe clamp

#### Capacities (approximate)

- Steam 10 l/h of condensate at 86°F (30°C) from steam at 43.5 psig (3 barg)
- Water 30 l/h of water from 185°F to 86°F (85°C to 30°C)

#### Available accessories:

\* See the Sample Cooler Accessories Data Sheet

#### **SPECIFICATIONS**

#### **SC60 Sample Cooler**

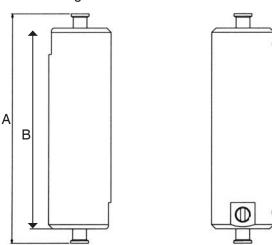
The SC60 Sample Cooler is designed to allow clean steam and Water For Injection (WFI) samples to be taken quickly, easily and safely while maintaining product sterility during testing. Constructed in 316L stainless steel, the SC60 is intended for permanent installation at the sampling point.

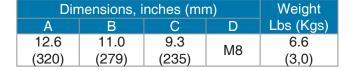
Sampling is achieved by manually controlling a flow of clean steam or WFI through the central coil by using a precision, hand control sampling valve (SV). The cooling medium is typically city main water. Passing through the shell of the unit, the cooling water absorbs heat from the test sample, condensing and cooling the sample prior to discharge from the coil.

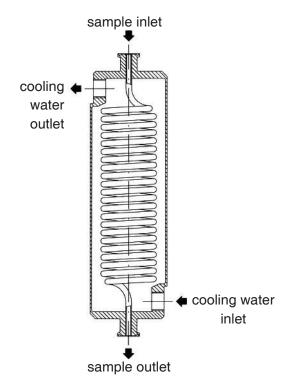
All surfaces wetted by the sample medium have a maximum surface finish of SF5 20 Ra  $\mu$ in (0.5  $\mu$ m Ra), electropolish. Full material certification is supplied for wetted parts.

#### Features offered by the SC60 include:

- 316L stainless steel construction suitable for clean steam and WFI systems
- NEW! Optional Inconel® Alloy 600 sample tubing
- Self-draining design eliminates possibility of sample retention
- Can be sterilized in place or autoclaved satisfies validation criteria
- Availability of hygienic sample valve allows fine control of sample flow during testing
- Mounting bosses : wall mount bolt kit included







Sample connection: (inlet/outlet) 1/2" Tri-Clamp® Cooling water connections

- 1/2" BSPT. NPT.
- 1/2" Tri-Clamp® compatible

#### Shell, coil and fittings:

- Standard: All components 316L Stainless Steel
- Optional Sample Tubing: Inconel® Alloy 600

Coil surface area: 0.97 ft<sup>2</sup> (0.09m<sup>2</sup>)

Coil design pressure: 145 psig @ 365°F (10 barg @ 185°C)

Shell design pressure: 145 psig @ 212°F (10 barg @ 100°C)

#### Surface finish

- Wetted surfaces: SF5, 20 Ra μin (0.5 μm Ra electropolish for wetted surfaces)
- External body and fittings: satin polish

#### Available accessories

- \* See the Sample Cooler Accessories Data Sheet Capacities (approximate)
- Steam 10 l/h of condensate at 86°F (30°C) from steam at 3 barg
- Water 30 l/h of water from 185°F to 86°F (85°C to 30°C

С

### ORDERING SCHEMATIC - SC30/SC50/SC60 SERIES

Model		Cooling Water Connection		Legs		Finish
	_		_		_	

	Model
SC30	Sealed Body Portable Unit with 1/2" Tri- Clamp® sample inlet, outlet
SC50	Tri-Clamp® body Unit with 1/2" Tri-Clamp® sample inlet, outlet
SC60	Sealed Body Unit with 1/2" Tri-Clamp® sample inlet, outlet

	Legs		
	SC30 Series		
SL	Standard Legs		
FL Extended Legs with Floor Pads			

	Legs	
	SC50/SC60 Series	
00	None	

	Cooling Water Connection		
	SC30/SC50 Series		
D	3/4" Tri-Clamp®		

	Finish		
FP	SF5, 20 Ra µin (0,5 µm Ra),		
LI	Electro-Polish		

	Cooling Water Connection		
	SC60 Series		
Α	1/2" Tri-Clamp®		
В	1/2" NPT Female		
С	1/2" BSP Female		
D	3/4" Tri-Clamp®		
E 1" Tri-Clamp®			

Note: Steriflow Unicert included with each order

NOTE: See the Sample Cooler Accessories Data sheet for the following items:

- \* Manual, precision flow control Sample Valve
- \* Sample Hose
- \* Sample outlet adapter
- Carrying Case for Sample Cooler model SC30

